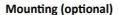


TECHNICAL SHEET



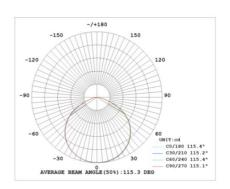


Bracket

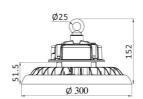


Safety Ropes









Key Features

- Efficacy: up to 190 in/w & 160 in/wi
 LIMILEDS led chip, SDDAM < 5
 Non-Isolated led driver, conversion efficiency up to 94%.
 Comes with breather plug for better heat dissipation.
 Beam Angel(cotional): 60°790/1/20° PC lens.
 Controls and Dimming(optional): 1-10V Dimming/Motion Sensor & Daylight Sensor/Zipbee Wireless Control.
 Certificate: CE, RoHS.

Wattage	50W	100W	150W	200W
Lumen Output	8,000 lm/9,500 lm	16,000 lm/19,000 lm	24,000 lm/28,500 lm	32,000 lm/38,000 lm
Beam Angle	120 degree	60/90/120 degree		
Luminous Efficacy	160 lm/w & 190 lm/w			

Brand/Model	High bay 150W	
Country of Origin	P.R.C	
Description	150W IP66/IK08 CRI80 (24,000lm) LED Highbay Luminaire Housing made of ADC12 High Pressure Die-Cast Aluminium construction in UV & Corrosion Resistence Electrostatic Thermopainted finish in black. With 10m Cable & Chain.	
Materials	Die-Cast Aluminium body, Black finish	
Compliance	CE	
Protection Classification	IP65 IK08	
Lamp	150W LUMILEDS LED	
-	Lumen: >24,000lm	
	CRI: >80	
	Colour Temperature: 5000k/5700k/6500K	
	Lifespan: 100,000hours	
	Beam angle:60D/90D/120D	
	Luminaire Efficacy: 160lm/w	
Control Gear	Integrated Non Dim LED Driver	
Mounting Method	Surface Mounted	
Dimension	300 X 152mm(Diameter x Height)	